Technical sheet:

MRT-X 1845

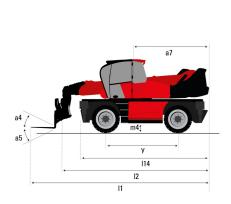
VISION

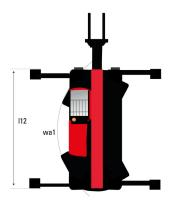


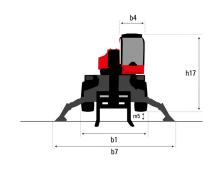


	mrt-x 1845 Created on October 19, 2022 at 7:19:25 PM
Capacities	Metric
Max. capacity	4500 kg
Max. lifting height	18 m
Max. outreach	15.20 m
Weight and dimensions	
Overall width	b1 2.42 m
Overall height	h17 3.04 m
Overall cab width	b4 0.96 m
Ground clearance	m4 0.37 m
Wheelbase	y 2.43 m
Tilt-up angle	a4 10°
Tilt-down angle	a5 107 °
Turret rotation	400 °
Overall weight	14100 kg
Forks length / width / section	I / e / s 1200 mm x 125 mm x 50 mm
Wheels	17 67 3
Standard tyres	405/70-20
Drive wheels (front / rear)	2/2
Steering mode	2 wheel steer, 4 wheel steer, Crab mode
Stabilisers	2 Wileel Steel, 4 Wileel Steel, Glab Hidde
Stabs Type	Wing Type
Controls with stabs	Stabs Commands Individual or Simultaneous
	Stabs Commands individual of Simultaneous
Engine	Deutz
Engine brand	
Engine norm	Stage IIIA / Interim Tier 4
Engine model	TCD 3.6 L4
I.C. Engine power rating / Power (kW)	86.50 kW / 85 kW
Max. torque / Engine rotation (min)	460 Nm @ 1600 rpm
Number of cylinders - Capacity of cylinders	4 - 3620 cm ³
Engine cooling system	Water cooled
Number of batteries / Battery / Batteries capacity	2 x 12 V / 120 Ah
Battery starting current	(EN)850 A
Transmission	
Transmission type	Hydrostatic
Number of gears (forward / reverse)	22
Drawbar pull (Laden)	9700 daN
Parking brake	Automatic negative parking brake
Service brake	Oil-immersed multi-discs braking on front & rear a
Performances	
Gradeability (laden / unladen)	46.60 % / 50.90 %
Hydraulics	
Hydraulic pump type	Variable displacement pump
Hydraulic flow	116 l/min
Hydraulic Pressure	275 bar
Tank capacities	
Engine oil	111
Hydraulic oil	144 I
Fuel tank	130
Noise and vibration	
Noise at driving position (LpA)	68 dB
Environmental noise (LwA)	106 dB
Vibration to whole hand/arm	< 2.50 m/s²
Miscellaneous	
Steering wheels (front / rear)	2/2
Controls	2 Joysticks
Safety cab homologation	Cabin ROPS - FOPS Level 2
Attachment recognition system (E-Reco)	Standard

MRT-X 1845 - Dimensional drawing





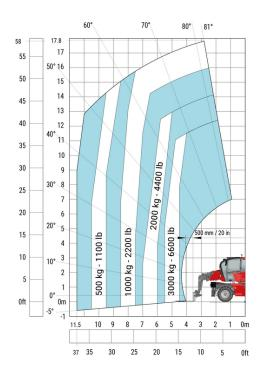


Other data
Overall length (with forks)
Length to face of forks
Length of frame
Wheelbase
Ground clearance
Counterweight offset (turret at 90°)
Tilt-up angle
Tilt-down angle
Overall length at stabilisers
External turning radius (over tyres)
Overall width
Overall width with stabilisers extended
Overall cab width
Overall height
Ground clearance under front tires on stabilizers

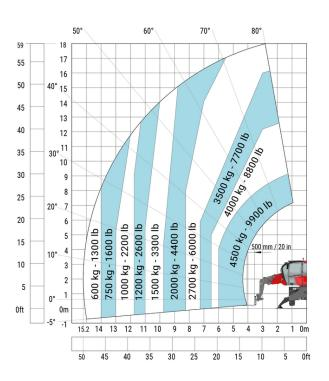
	Metric
l1	7.26 m
12	6.06 m
114	4.67 m
у	2.43 m
m4	0.37 m
a7	2.50 m
a4	10 °
a5	107 °
l12	4.41 m
Wa1	3.92 m
b1	2.42 m
b7	4.01 m
b4	0.96 m
h17	3.04 m
m5	0.18 m

MRT-X 1845 - Load chart

Machine on tyres with forks Metric

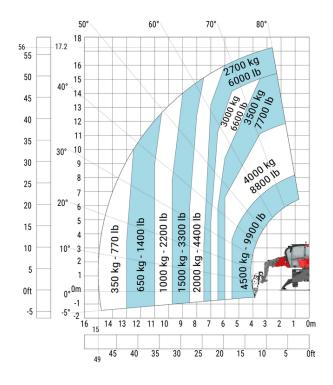


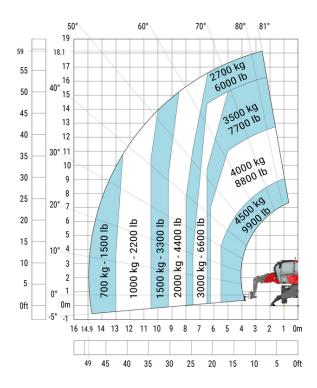
Machine on lowered stabilisers with forks Metric



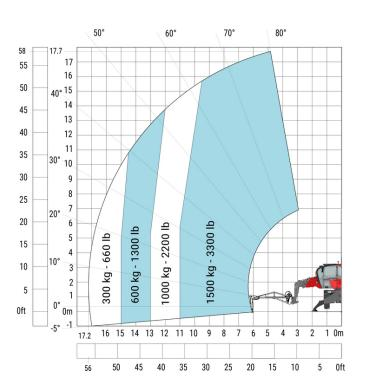
Machine on lowered stabilisers with winch 5000 kg Metric

Machine on lowered stabilisers with hook 5000 kg (Metric)

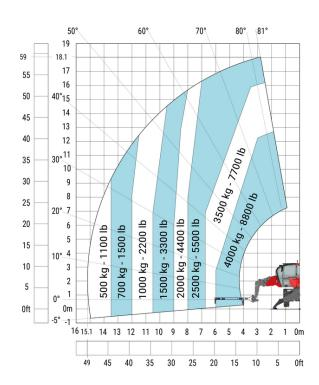




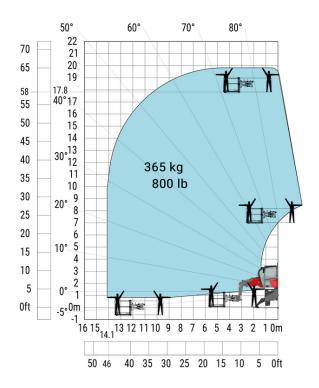
Machine on lowered stabilisers with 1500 kg jib with winch (Metric)

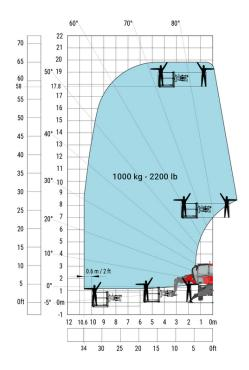


Machine on lowered stabilisers with jib 4000 kg (Metric)




Machine on lowered stabilisers with 365 kg platform Metric Machine on lowered stabilisers with 1000 kg platform Metric





Machine on lowered stabilisers with extensible jib with winch (Metric)







Head Office

B.P. 249 - 430 rue de l'Aubinière 44150 Ancenis Cedex - France Tel: +33 (0)2 40 09 10 11 - Fax: +33 (0)2 40 09 10 97 www.manitou.com



This publication provides a description of the configuration versions and options for Manitou products, which may differ for equipment. The equipment presented in this brochure may be part of a series, as an option, or it may not be available, depending on the versions. Manitou reserves the right, at any time and without notice, to amend the specifications described and represented. The specifications provided do not bind the manufacturer. For more details, please contact your Manitou agent. This is not a contractually binding document. The presentation of the products is not contractually binding. List of specifications non-exhaustive. The logos as well as the visual identity of the company are owned by Manitou and cannot be used without authorisation. All rights reserved. The photos and diagrams contained in this brochure are only provided for consultation and information purposes.

MANITOU BF SA - Limited company with board of directors - Share capital: 39,668,399 euros - 857 802 508 RCS Nantes