Technical sheet:

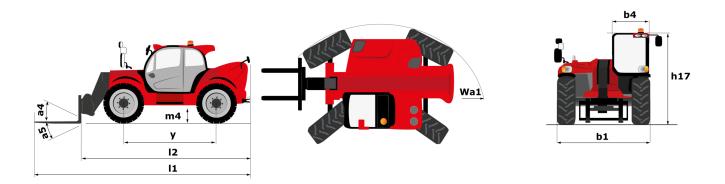
# MHT-X 10160 ST3A





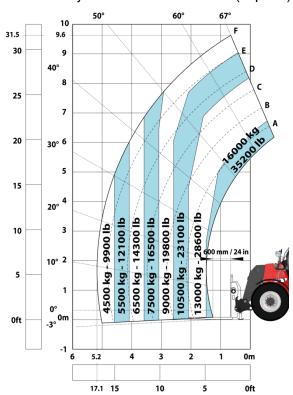
	MHT-X 10160 ST3A Created on October	117, 2022 dt 0.44.23 PW UT
Capacities		Imperial
Max. capacity		35274 lb
Load centre of gravity	C	24 in
Max. lifting height		31 ft 6 in
Max. outreach		17 ft 1 in
Weight and dimensions		
Overall length	l1	24 ft 1 in
Unladen weight (with forks)		47399 lb
Ground clearance	m4	1 ft 5 in
Wheelbase	у	11 ft 1 in
Length to face of forks	12	20 ft 2 in
Overall width	b1	8 ft 2 in
Overall height	h17	9 ft 10 in
Overall cab width	b4	3 ft 1 in
Tilt-down angle	a5	104 °
Tilt-up angle	a4	12 °
External turning radius (over tyres)	Wa1	17 ft 1 in
Forks length / width / section	1/e/s	47 in x 7 in / 3 in
Frame levelling corrector	a9	9 °
Wheels		
Standard tyres		17,5_R25
Number of front wheels / rear wheels		2/2
Drive wheels (front / rear)		2/2
Steering mode	2 wheel s	teer, 4 wheel steer, Crab mode
Engine Engine	2 mich	teel, 4 mileer steel, olds mode
Engine brand		Yanmar
Engine norm		Stage IIIA
Engine model		4TN107TT-6SMU1
Number of cylinders / Capacity of cylinders		4 - 279 in <sup>3</sup>
I.C. Engine power rating / Power (kW)		173 Hp / 170 Hp
Max. torque / Engine rotation		594 ft/lbs@1500 rpm
Engine cooling system		Water
Number of batteries		2
		12 V / 120 Ah
Battery / Batteries capacity  Drawbar pull (Laden)		11770 daN
Transmission		11770 dain
		Livelynatatic
Transmission type		Hydrostatic
Number of gears (forward / reverse)		2 / 2 16 mi/h
Max. travel speed	Autom	
Parking brake		atic negative parking brake
Service brake	UII-IMMersea mi	Ilti-discs braking on front & rear axles
Gradeability (laden / unladen)		55.40 % / 32.40 %
Hydraulics		11 15 1
Hydraulic pump type		able displacement pump
Hydraulic flow - Pressure		49 US gpm - 5076 PSI
Tank capacities		
Engine oil		3 US gal
Hydraulic oil		77 US gal
Fuel tank		83 US gal
Noise and vibration		
Noise at driving position (LpA)		75 dB
Noise to environment (LwA)		108 dB
Vibration on hands/arms		< 2.50 m/s <sup>2</sup>
Miscellaneous		
Safety cab homologation	Ca	bin ROPS - FOPS Level 2
Controls		JSM
Attachment recognition system (E-Reco)		Standard

## MHT-X 10160 ST3A - Dimensional drawing

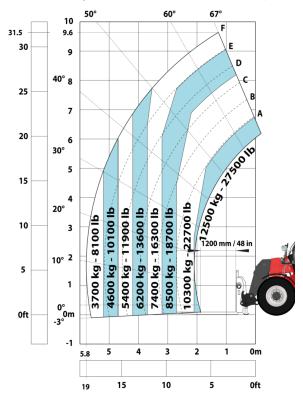


### MHT-X 10160 ST3A - Load chart

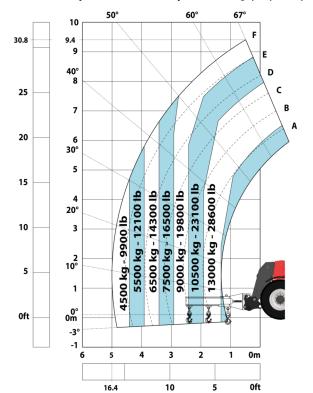
Machine on tyres with forks LC 600 mm (Imperial)



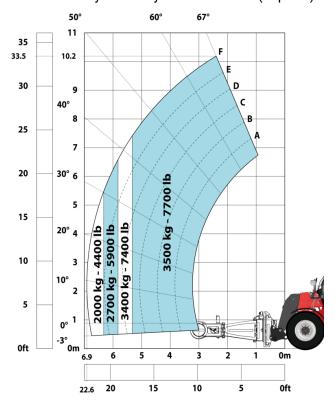
# Machine on tyres with forks LC 1200 mm Imperial



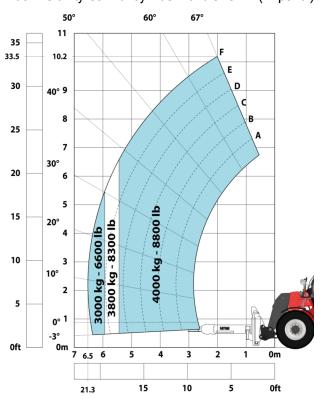
Machine on tyres with 3-hook jib 16000 kg (Imperial)



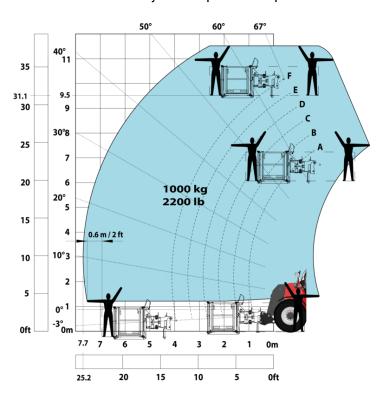
Machine on tyres with tyre handler TH 51 (Imperial)



Machine on tyres with cylinder handler CH 4 (Imperial)



Machine on tyres with platform Imperial







#### **Head Office**

B.P. 249 - 430 rue de l'Aubinière 44150 Ancenis Cedex - France Tel: +33 (0)2 40 09 10 11 - Fax: +33 (0)2 40 09 10 97 www.manitou.com



This publication provides a description of the configuration versions and options for Manitou products, which may differ for equipment. The equipment presented in this brochure may be part of a series, as an option, or it may not be available, depending on the versions. Manitou reserves the right, at any time and without notice, to amend the specifications described and represented. The specifications provided do not bind the manufacturer. For more details, please contact your Manitou agent. This is not a contractually binding document. The presentation of the products is not contractually binding. List of specifications non-exhaustive. The logos as well as the visual identity of the company are owned by Manitou and cannot be used without authorisation. All rights reserved. The photos and diagrams contained in this brochure are only provided for consultation and information purposes.

MANITOU BF SA - Limited company with board of directors - Share capital: 39,668,399 euros - 857 802 508 RCS Nantes